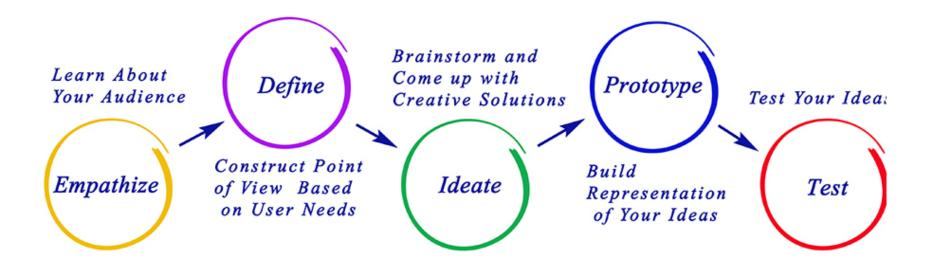
CT318 LECTURE 4

Design Thinking: Empathise

- Design Thinking 1: Empathise
- User Diversity
- User Research
- Technique: Empathy Mapping



Design Thinking Process



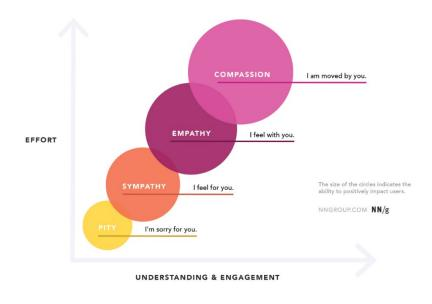
DESIGN THINKING 1: EMPATHISE

UNDERSTANDING USERS

"Sympathy is the acknowledgement of the suffering of others." (Gibbons, NNg)

Distance between you and the other person, their adversity is not something you personally relate to or expect to share.

"Empathy is the ability to fully understand, mirror, then share another person's expressions, needs, and motivations." (Gibbons, Nng)



SPECTRUM OF EMPATHY

UNDERSTANDING USERS

- Good interaction design typically involves principled approaches to understanding users
- Considering what people are good and bad at
- Considering what might help people with the way they currently do things
- Thinking through what might provide quality user experiences
- Listening to what people want and getting them involved in the design

HUMAN DIVERSITY

- Human diversity evident in:
 - Perception / Attention
 - Cognition
 - Physical: Ergonomics
 - Emotional: Affect
 - Personality; Behaviour
 - Culture
 - Language

PERCEPTION: VISION

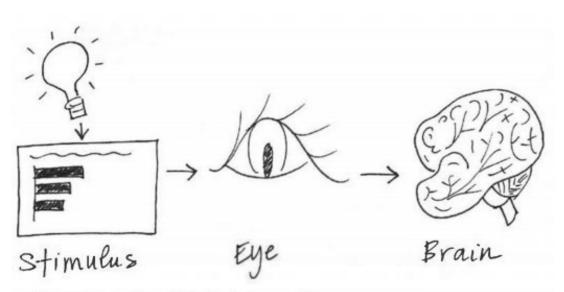


Figure 4.1 A simplified picture of how you see

PERCEPTION: RESPONSE

- Response time:
 - Auditory in 150ms
 - Visual in 200ms
 - Pain in 700 ms
- Combined signal will result in quickest response
- > Taste and Smell? Tillotson aromatic output
- Multimodality improves the accuracy of the system recognising what user wants to do
- Novel interactions: why?

ATTENTION

"Everyone knows what attention is. It is the taking possession of mind, in clear and vivid form, of one out of what seem several simultaneously possible objects or trains of thought ... It requires withdrawal from some things in order to deal effectively with others."

W. James, 1890

COGNITION

- Need to take cognitive processes and cognitive limitations of users into account
- Knowledge about what users can and cannot be expected to do
- Contributes to understanding the nature and causes of problems users encounter
- Supplies theories, modelling tools, guidance and methods that can lead to the design of better interactive products

COGNITION

- Origins: comes from the Latin verb cognosco (con 'with' + gnōscō 'know'), derived from Ancient Greek verb meaning 'I know, perceive'
- Cognition: all mental abilities and processes related to knowledge: attention, memory, judgement, reasoning, problem solving, decision making & comprehension
- Both conscious and unconscious, intuitive (like knowledge of a language) and conceptual (like a model of a language)
- Cognitive processes use existing knowledge and generate new knowledge

COGNITION: REPRESENTATION

- Representation of problem at different levels of abstraction: higher is more cognitively taxing: EG: Card Number Game:
 - Numbers on a grid
 - Cards on a table
 - Numbers in our head
- Physical representation of problem in line with constraints:
 - Carkeys by door
 - Proteus Ingestible Networked Pill: natural interface
 - Word processing "Print": World in miniature: WYSIWYG

COGNITION: REPRESENTATION

- Representation of information at UI: impact on UX
- Good representation: offload and relieve pressure on STM
 - shows only the information needed
 - enables comparison, exploration, problem solving
 - > fitness to task (UID vs. Game design)
 - visual / textual (perception / reasoning, London UG)
 - leverages intuitions from real world (brown "earth", blue "sea")
- Poor representation:
 - "Password is not valid: please change": change what?
 - "You must fill out all required fields": what's missing?

DISTRIBUTED COGNITION

- Enable people to think more fluidly & effectively by distributing cognition into artefacts in world:
 - > Encourages experimentation: Tetris
 - Scaffold learning & reduce errors through redundancy: Montessori blocks
 - Show only differences that matter: London UG Map
 - Convert slow calculation / reasoning into fast perception: Coloured map
 - Support chunking: Chess
 - Increase efficiency: diagrammatic representations
 - Facilitate collaboration (cockpit)

LONDON UNDERGROUND (TUBE):



EXTERNAL COGNITION

- Externalising to reduce cognitive load
- Remind us we need to do something, what we need to do and when we need to do it
 - Diaries, reminders, calendars, to-do lists, notes
 - Post its, Piles, marked e-mails
- Use of a tool in conjunction with an external representation to carry out a computation
- Annotation: modifying existing representations
- Cognitive Tracing: manipulating items into different orders and structures (scrabble, cards)
- ID Implication: external representations at the UI to reduce memory load and facilitate offloading

EMOTION

- Affect and emotion not as well understood as cognition
 - Affective system: judgmental
 - > **Cognitive** system: interpretive
- Evidence to show pleasing things work better, are easier to learn and produce a more harmonious result
- Affect & cognitive task performance: walking plank
- Positive and Negative Affect: concentration (depth first), creativity (breadth first)
- In pleasant, positive situations people are more tolerant of minor difficulties and irrelevancies
- Principles of good human-centred design are especially important in stressful situations

HCI DESIGN CHALLENGE: ANALOG / DIGITAL (NORMAN)

- Norman identifies key problem in ID as distinction between analogue humans and digital computers
- Biological animals compliant, flexible, tolerant
- Machines rigid, fixed, intolerant
- But: Digital design: what we are "bad at" matters, and "good at" is ignored
- Noise: the world is not neat and tidy
- "The real problem with being digital is that it implies a kind of slavery to accuracy": precision doesn't matter in the natural world – approximation
- Need to UNDERSTAND human: empathise

NEEDS? USER RESEARCH

 Users rarely know what is possible: can't tell you what they 'need' to help them achieve their goals

So?

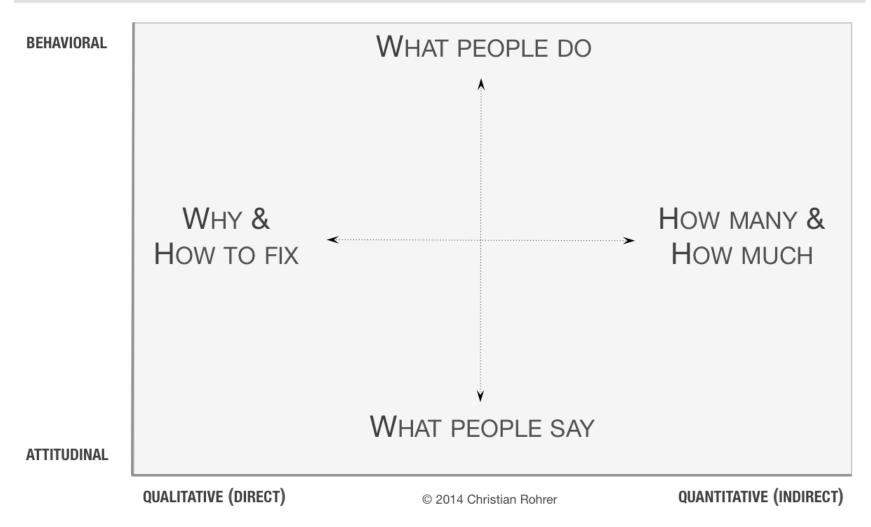
- Need to "find out" or uncover user needs
- Multiple methods
- NNG: 3-Dimensional framework:
 - Attitudinal vs Behavioural
 - Quantitative vs Qualitative
 - Context of Use

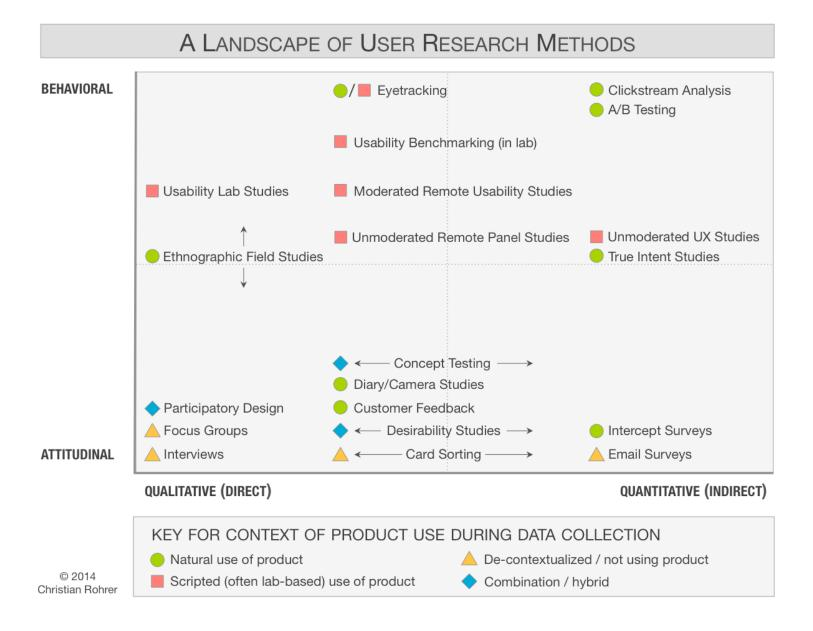


USER RESEARCH TECHNIQUES

- Data gathering techniques differ in:
 - Amount of time, level of detail and risk
 - Knowledge the analyst requires
- The choice of technique is also affected by the kind of task
 - Sequential steps or overlapping series of subtasks?
 - Complex or simple information?
 - Support the process with props such as prototypes

QUESTIONS ANSWERED BY RESEARCH METHODS ACROSS THE LANDSCAPE





DATA GATHERING TECHNIQUES

- Once you know what questions you want to answer, establish a search strategy:
 - Questioning:
 - Interviewing: preparation, planning
 - Surveys: preparation, design
 - Observation
 - Ethnography
 - Analytics:
 - Task Analysis & Scenario Based Analysis
 - System logging
 - Prototyping





- Process:
 - Select people to interview & create a schedule
 - Design interview questions

 (open-ended, closed-ended, &
 probing types of questions):
 good questions? Ask users about
 their own lives/goals (Walmart)
 - > Prepare for the interview
 - Conduct the interview (top-down vs. Bottom-up)
 - Follow-up after the interview

DATA GATHERING: SURVEYS



Select the participants

Identify the population

Use representative samples for large populations

Design the questionnaire

ŠE

Careful question selection

Remove ambiguities



Administer questionnaire

Working to get good response rate

Offer an incentive



Questionnaire follow-up

Send results & a thank-you to participants

SURVEY RATING SCALES

Number?

- > Use a small number (e.g. 3) for limited possibilities: yes/no/maybe
- Use a medium-sized range (e.g. 5) for judgments that involve like/dislike, agree/disagree statements
- Use a longer range (e.g. 7 or 9) when asking for subtle judgments, e.g. a UE dimension

Order?

- Positive end of the scale comes first and the negative end last, matches the logical way people think about scoring Even or odd number of points?
- An odd number provides a clear central point
- An even number forces participants to make a decision - no sitting on the fence!

DATA GATHERING: SURVEYS

Begin with non-threatening and interesting questions

Group items into logically coherent sections

No important items at the very end

Do not crowd a page with too many items

Avoid abbreviations

Avoid biased or suggestive items or terms

Number questions to avoid confusion

Pretest to identify confusing questions

Provide anonymity to respondents

OBSERVATION

"You can observe a lot just by watching" (yogi berra):

- > Insights into stakeholders' tasks
- Good for understanding the nature and context of the tasks: broader activity context (e.g. Taking a bus, truckers' mobile devices, police mobile devices)
- Requires time and commitment
- Can result in huge amount of data

OBSERVATION

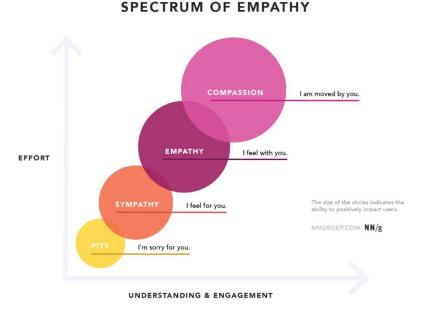


- Attunes designer to users' needs: what people say and what they do
- Participant observation: get beyond surface "said" to deeper "done"
- Jack Whalen & colleagues, Xerox
 PARC: photocopying support
 apprenticeship model
- Errors as source of design insight: Lucy Suchman & George Seely Brown: Xerox PARC: double sided copy of 50 pages video

EMPATHY & UX

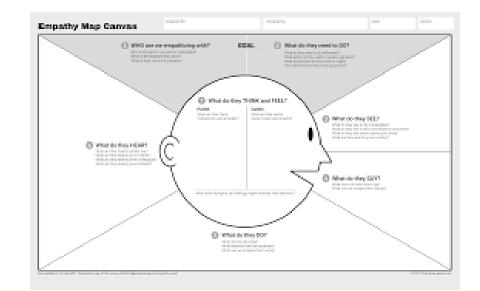
EMPATHY IN UX?

- Qualitative research methods
- Invest in a diverse team
- Consider diverse users
- Watch real users / watch videos of users
- Incorporate empathy into design guidelines
- Make Empathy Maps



EMPATHY MAPS

- Collaborative visualization to articulate what is known about users (one or an aggregation)
- Push our knowledge about users
- Informed by qualitative research
- Externalises knowledge about users in order to:
 - Create a shared understanding of user needs
 - > Aid in decision making
- Gaps highlight need for more user research



EMPATHY MAP

Says: ideally verbatim, direct quotes from research Thinks: what occupies users' thoughts, try to **understand** (says and thinks could have same content)

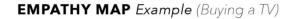
Does: the actions the user takes, what the user physically does and how they go about doing it **Feels:** what worries / excites user? How does the user feel about the experience?

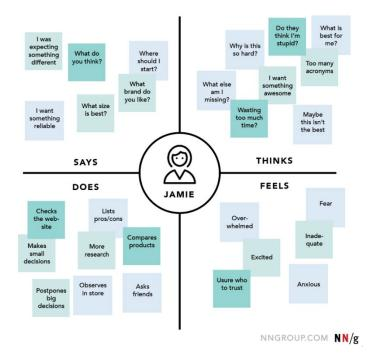
THINKS SAYS USER DOES FEELS

EMPATHY MAP

NNGROUP.COM NN/g

EMPATHY MAPPING PROCESS





Define scope and goals
 Gather research & materials
 Assign notes in each quadrant
 Collaborate & review: cluster
 & synthesise
 Extend with additional

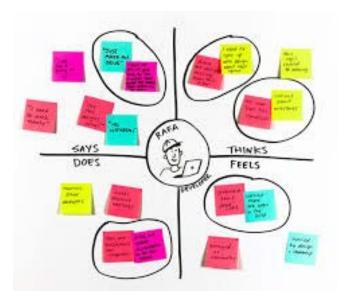
information e.g. Goals

EMPATHY MAP



Aggregated empathy maps summarize qualitative data An empathy map can be used to communicate a persona, instead of the traditional 'business card' approach

EMPATHY MAPPING BENEFITS



- Remove bias from designs
- Discover weaknesses in research
- Uncover implicit user needs
- Understand what drives users' behaviors
- Guide towards meaningful innovation

USER STORIES


Using storytelling in UX design: Account of events from user's perspective

Shared vocabulary, focus on common goal, ignite imagination and persuade stakeholders: compelling

Current (as-is) or Future

User & user goals are building blocks upon which empathy, context, plot and insight are built

User, User's goal & motivation, Context, Plot, Insight, Spectacle



DESIGN PROJECTS:

DESIGN PROJECTS

- Approx 7 Week Design Project
 - Design Challenge: Week 5 Monday 02/10/2023
 - User Needs: DT1&2
 - Prototype Design: DT 3&4
 - Evaluation: DT 5

CT318 LECTURE 4 REVIEW

Design Thinking 1

- Design Thinking 1: Empathise
- User Diversity
- User Research
- Empathy Mapping

